## THE ZONES OF REGULATION®

TWINEHAM PRIMARY SCHOOL

#### **AIMS:**

- Overview of self-regulation
- To understand how 'The Zones of Regulation' works
- Self-regulation tools
  - Calming techniques
  - Thinking strategies
  - Sensory supports



#### **DEFINITION OF SELF-REGULATION:**

"...it is defined as the capacity to manage one's thoughts, feelings and actions in adaptive and flexible ways across a range of contexts."

**Jude Nicholas** 

#### It encompasses:

- Self-control
- Resilience
- Self-management
- Anger management
- Impulse control
- Sensory regulation



#### WHY IS SELF-REGULATION IMPORTANT?

Life is 10% what happens to us and 90% how we react to it.

**Charles Swindoll** 

 Research has found that higher academic achievement is more likely when interventions include self-regulation components.

 Typically, children who can self-regulate will turn into teens who can self-regulate.

#### A person who can self-regulate is able to:

remain CALM AND ORANISED in a stressful situation.

(Executive Functions)

cheer themselves up after a disappointment.

(Emotional Regulation)



 knows when they are experiencing sensory overload and can make adjustments.


(Sensory processing)

 Understands when it is appropriate to cheer and shout and when to be quiet.

(Social cognition)



### WHY TEACH THE **ZONES** OF REGULATION®?



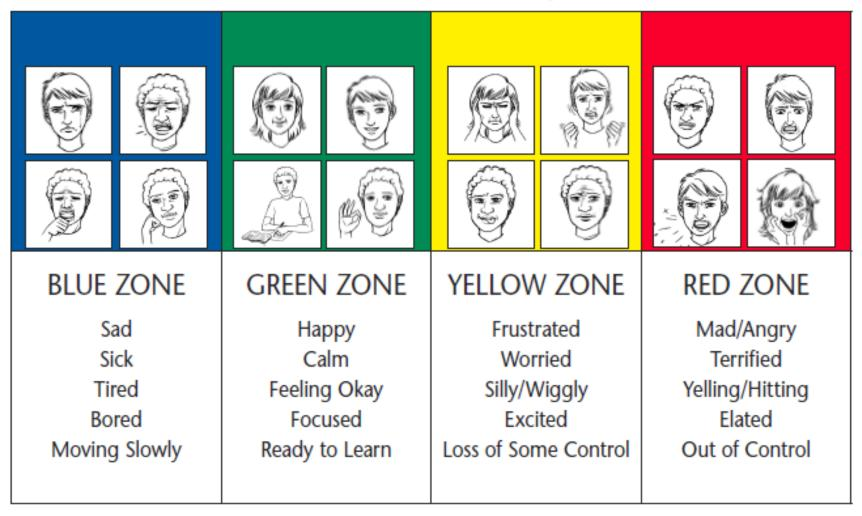
- Provides a common language to discuss emotions – a language that is non-judgemental.
- The Zones of Regulation is **simple** for children to understand but is helpful for all!

 The Zones teach healthy coping and regulation strategies.



- Blue Zone: sad, sick, tired or bored (low state of alertness brain and/or body is moving slowly or sluggishly).
- Green Zone: in control, calm, happy and ready to learn (regulated state of alertness).
- Yellow Zone: more intense emotions and states but able to maintain control, worried, frustrated, silly, excited, scared or overwhelmed (heightened state of alertness but you still have some control).
- Red Zone: elated, angry, wild, terrified. (heightened state of alertness and out of control).

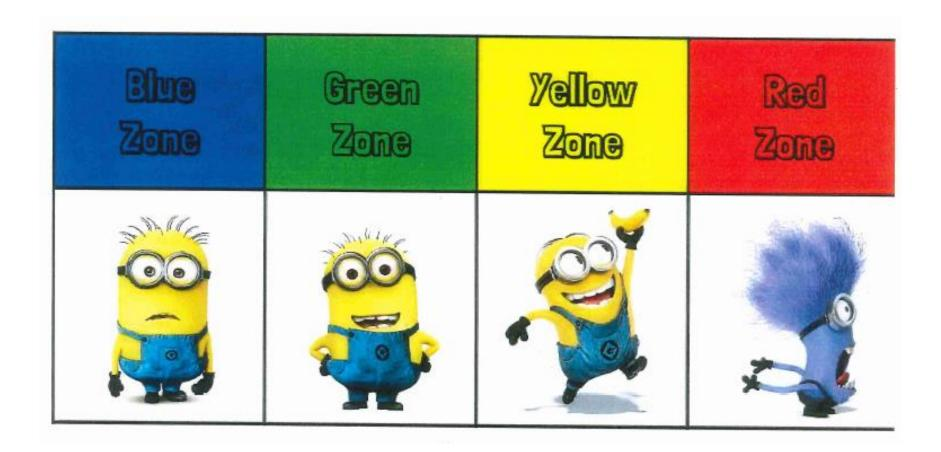
#### The **ZONES** of Regulation®



#### OTHER **ZONES** VISUALS




#### OTHER **ZONES** VISUALS




#### **KEY POINTS:**

There is no 'bad' Zone.



- Everyone experiences all of the Zones at different times and in different circumstances.
- We can't change the way children feel BUT we can help them manage their feelings/states and behaviours. "It's OK to be angry but it is not OK to hit..."
- You can be in more than one Zone at a time (eg. sad AND angry).

#### **KEY POINTS:**



 If your child is confidently using words to describe their emotions, they don't need to revert to Zones language HOWEVER it is useful for them to know the strategy groups that will help them.

Eg. sick or tired = blue zone strategies

If your child is in the Red Zone...

- Limit verbals this is not a teachable moment.
- Discuss use of tools when child is regulated.
- Plan for if/when child is in Red Zone. "Wonder if this strategy would help...?"



Deep Inside everyone a Red Beast lies sleeping

#### UNDERSTANDING ZONE TOOLS:



Blue Zone tools: help wake up our bodies, feel better and regain focus.

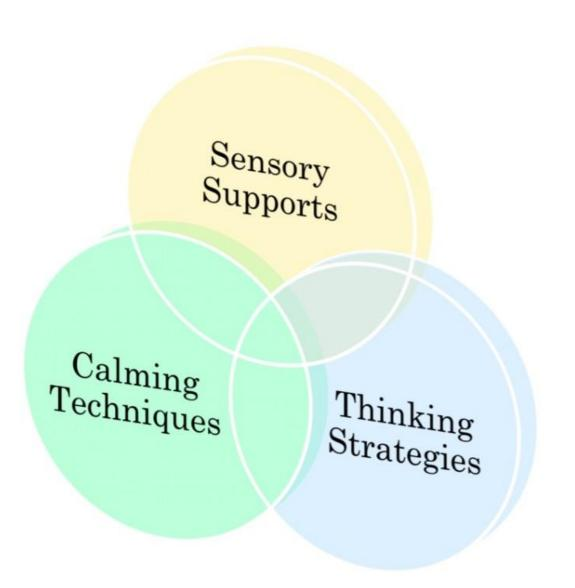
Green Zone tools: help us stay calm, focused and feeling good. These are often proactive strategies.

Yellow Zone tools: help us regain control and calm ourselves.

Red Zone tools: help us stay safe and start to calm down.

Pick 2/3 for each Zone (depends on child).

#### TOOLS FOR SELF-REGULATION



## SENSORYSTRATEGIES 3)

#### **SENSORY STRATEGIES:**

- Bear Hug
- Swing/rock
- Go for a walk
- Wall push ups
- Sucking smoothie through straw
- Chewy foods (eg. thick slice of bread)
- Blow bubbles
- Classical music
- Roll on an exercise ball
- Trampoline
- Blanket roll



Which sensory supports do you use in daily life?









# THINKING STRATEGIES

#### Size of the Problem

Remember the size of your reaction has to match the size of the problem!

How big do others see the problem?

How big should your reaction be?

Little Problem

Medium Problem



3

Big Problem



.

Huge Problem



5

#### WHAT CAN I SAY TO MAYSELF?

#### INSTEAD OF ... TRY THINKING ....

I'MA NOT GOOD AT THIS

I GIVE UP!

THIS IS TOO HARD

I CAN'T MAKE THIS ANY ETTER

I CAN'T DO MATH

I MAADE A MISTAKE

I'LL NEVER BE AS SMART 15 HER

IT'S GOOD ENOUGH

-WHAT AM I MISSING?

I'M AWESOME AT THIS -I'M ON THE RIGHT TRACK

-I'LL USE SOME OF THE STRATEGIES I'VE LEARNED

-THIS MAY TAKE SOME TIME AND EFFORT

-1 CAN ALWAYS IMPROVE; I'LL KEEP TRYING

-I'M GOING TO TRAIN MAY BRAIN IN MATH

-MISTAKES HELP ME INNPROVE


-I'MA GOING TO FIGURE OUT WHAT SHE DOES AND TRY IT

-IS THIS REALLY MAY BEST WORK?


#### **INNER COACH** VS **INNER CRITIC**

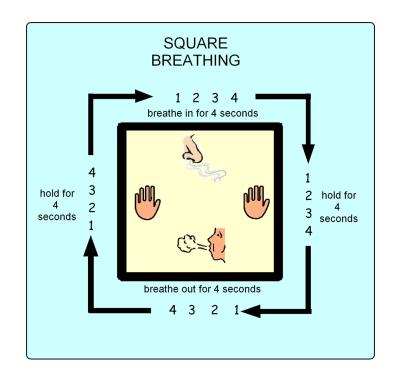


#### CALMING STRATEGIES




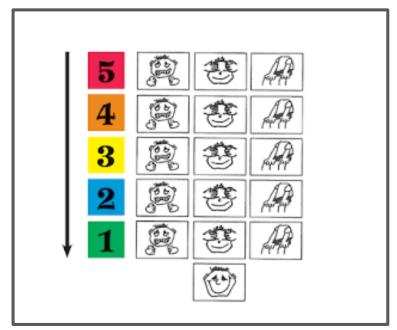
#### Lazy 8 **Breathing**





#### The Six Sides of **Breathing**





#### **COUNTING**

- Forward and backward
- Count objects
- Count colours
- Count breaths
- Count pulse



Use of Fit bit (relaxation and pulse tracking)



#### **CALMING ACTIVITIES**

**Puzzles** 

Listen to Music

Draw/Paint

Origami

Play-Doh/clay

Read

Stack Rocks



#### HOW CAN I SUPPORT THE ZONES OF REGULATION?

- Identify your own feelings using Zones language in front of your child (e.g. "I'm frustrated, I am in the yellow zone")
- Provide positive reinforcement when your child is in the Green Zone and if they make efforts to stay in the Green Zone. Eg. "I can see you are working really hard to stay in the Green Zone by..."
- Talk about what tool you will use to be in the appropriate Zone (e.g. "I'm going to go for a walk, I need to get to the green zone")
- Label what zones your child is in throughout the day (e.g. "You look sleepy, are you in the blue zone?")
- Teach your child which Zones tools they can use (e.g. "It's time for bed, let's read a book together in the rocking chair to get to the blue zone.")
- Post and reference the Zones visuals and tools in your home (Zone check in stations and toolboxes for the family!) Make portable Zones cards (see editable document on website).

#### **PLAY GAMES**

#### "Feelings Charades"

Take turns choosing emotions from a stack of cards or papers and act it out using only face and body clues. Guess each other's emotion, discuss which zone it's in and why. (Added challenge: Name a tool you could use when feeling that emotion).


#### "Name that feeling"

- People watch and guess the feelings/zones of others.
- Name the feelings of characters while watching a movie (and point out any strategies they use).

Read 'The Way I Feel'

"Zones Uno"





#### Learn the song!

https://www.youtube.com/watch?v=Vnl3GeTkMa4

#### MORE INFORMATION ON THE **ZONES**

Zones of Regulation Website

Zones of Regulation Book and CD on Amazon.com

Don't forget about Pinterest!